Symbian Malware What It Is And How To Handle it Jarno Niemelä

F-Secure Corporation

Jarno.Niemela@F-Secure.com



Introduction


Jarno Niemelä

- Senior Anti-Virus Researcher
- Has been working at F-Secure Corporation from 2000
- Specialized in Mobile and PDA malware



F-Secure Corp





Symbian Malware

Malware that is native on Symbian platform

- Symbian malware is still quite primitive, but has some properties and vectors that are not really used much on other platforms
- Unlike in most other platforms, majority of Symbian malware is not executable code
- Most of the currently known cases misuse features of Symbian OS without needing any executable code at all



Symbian Basics

- Basics of Symbian OS
- Symbian file System
- Symbian executables
- Symbian user Services
- Application installation and uninstallation



Basics Of Symbian OS

Calling Symbian devices as Smartphones is misleading

- These devices are general purpose computing devices that also function as phones
- One should think Symbian device as small computer

Symbian OS provides

- File system
- Multitasking operating system
- Very complete system libraries and relational database
- In other words all the same features as desktop OS



Symbian File System

Symbian file system is based on drive letters, directories and files

C: FLASH RAM User data and user installed applications

• D: TEMP RAM Temporary file storage for

applications

• E: MMC card Removable disk for pictures

and applications

• Z: OS ROM Flash drive that contains most

of the OS files



Symbian Directory Architecture

All drives have System directory

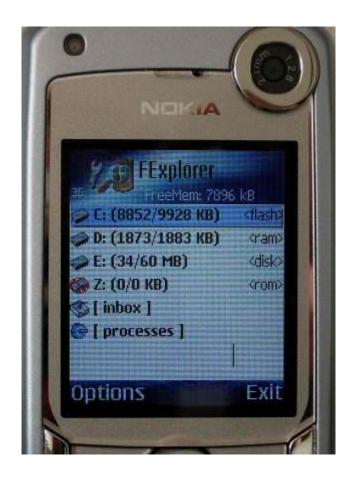
- The directory is created automatically on a new media when one is inserted
- The System directory contains directory tree that contains
 OS and application files. Very much the same as C:\windows

Most important directories

- System\Apps Applications that are visible to user
- System\Recogs Recognizer components
- System\Install Data needed for uninstallation of user installed applications
- **System\libs** System and third party libraries



Symbian C: Drive









C:\System\install Directory





Symbian Executables

Symbian executables use unique identifiers

- Each application has unique 32-bit UID
- Thus any executable files with same UID are assumed to be copies of same application

Symbian native executables come in three flavors

- Foo.APP GUI applications
 - End user applications, accessible from applications menu
 - Each application must have own directory under System\apps in some drive in order to be visible for user in application launch menu



Symbian Executables

- Foo.EXE Command line applications and servers
 - Cannot be accessed by normal user, but can be executed with third party file manager or other software
 - EXE files are either services or utilities used by GUI applications
- Foo.MDL Recognizer components
 - Provide file association services for rest of the OS
 - Also the most common method for starting applications at boot
 - Start automatically at boot or from inserted memory card
 - Must be located on System\recogs directory



Implementation Of User Services

All phone features are implemented using .APP GUI applications. Anything that is visible in phone menu or started trough buttons, is actually application under Z:\System\apps\

- Z:\System\Apps\Menu\Menu.app
 - Phone main menu and application launching service
- Z:\System\Apps\AppInst\Appinst.app
 - Application installation
- Z:\System\Apps\AppMngr\AppMngr.app
 - Application uninstallation



Implementation Of User Services

- Z:\System\Apps\MMM\Mmm.app
 - Messaging application for sending and receiving SMS,MMS,BT
- Z:\System\apps\phonebook\Phonebook.app
 - Phonebook
- Z:\System\apps\btui\btui.app
 - Bluetooth control panel

If any of the user service applications is disabled, user cannot use that feature anymore



Symbian Z: Drive





SIS Files And Installing Symbian Applications

SIS files are the only currently known method for normal user to import executable code to a device

 Any malware that wants to run on the device has to get installed as a SIS file. Thus all known malware uses SIS files

A SIS file is an archive file with header parameters used by the system installer

 When a user opens a SIS file the installer is automatically started and starts installing the file



User Installing Symbian Application

Stage 1: A SIS file arrives to the device

• Bluetooth, IRDA, MMS, USB cable, MMC

Stage 2: The SIS file gets executed

Either automatically (bluetooth) or user clicks file

Stage 3: Symbian SIS installer parses file and installs

- Copies files to locations specified in SIS
- Installs any embedded SIS files
- Starts installed application automatically (optional)
- Writes uninstall data



What A SIS File Can Do

When contents of a SIS file are installed the SIS file can affect following properties that interest malware

- Exact name and path where a file is installed
- Automatic execution of a file that is installed
- Displaying text to user during installation
- Embedding additional SIS files that are automatically installed after the main file is installed



Uninstalling Installed Applications

When a SIS file is installed, the system creates uninstall data

 The data is stored with identical name to original SIS into System\install of the drive where application is installed

The uninstall data is used by the Application Manager

When application manager is started it enumerates
 System\install of each drive and uses the data provided for uninstall



Avoiding Uninstallation

Malware can prevent it's uninstallation by

- Breaking the Application Manager software
- Copying it's files to another location and using from there
- Crashing the Application Manager by dropping corrupted uninstall SIS to system\install



Symbian Malware

Worms: Cabir, Commwarrior, Mabir and Lasco

Spread over bluetooth and MMS

Viruses: Lasco, Commwarrior.C

 Spread by infecting other SIS installation files or MMC cards that are inserted into the phone

Trojans: Skulls, Locknut, Fontal, PBstealer, etc.

- Don't spread, most common way to get infected is to download pirate copied software
- Symbian has two flavors of trojans, typical binary trojans and SIS file trojans that abuse features of Symbian OS



Cabir Bluetooth Worm

Cabir is a worm that tries to spread over bluetooth

- Cabir spreads by creating a SIS file of itself and sending that to any phones it finds over bluetooth connections
- When Cabir finds another phone, it tries to send itself as bluetooth file transfer
- User of the target phone has to accept the file transfer before Cabir can arrive to receiving phone
- When the Cabir has arrived the file is shown in inbox, and will not install automatically.
- User has to answer yes several times for the Cabir to install and start



Cabir Infection



Cabir Bluetooth Replication

Cabir spreads by using standard Bluetooth functionalities

- No exploits or anything else suspicious is used
- Cabir opens the bluetooth connection and searches devices with same BT properties as the infected phone
- When suitable target is found, Cabir opens bluetooth connection and initiates file transfer

Most Cabir variants lock to single target

- User receives unlimited number of file transfer request
- If user answers no, he will get asked immediately again, if he answers yes, he will get a moment of peace
- Some later variants (H,I,J,K,L, AA and AB) switch target after bombarding one target for a while.



Cabir Installation

Cabir installation starts automatically when BT message is read

- User doesn't realize that he is installing something
- User must answer yes to several questions, but most people don't even realize that they are installing something
- And many who do, install Cabir anyway
 - Either because they trust the sender, or are plain curious

The installation copies the Cabir files and start the worm

- First Cabir copies it's recognizer component to System\Recogs so that it would start automatically on boot
- The Cabir copies it's own files away from the location where system installer copied them.
- Thus it can avoid removal by system uninstaller.



Files Copied By Cabir







Commwarrior MMS And Bluetooth Worm

Installs and spreads over Bluetooth like Cabir

- Attempts file transfer to several targets at the same time
 Spreads as attachment in MMS multimedia messages
 - Commwarrior.A and B, use local address book for numbers
 - Commwarrior.C also listens for incoming and outgoing traffic

MMS replication works much in the same manner as E-Mail

- Receiver sees social engineering text and attached file
- Text is either from users own messages, or from predefined list
 - 3DGame from me, Nokia RingtoneManager for all models
- Because message comes from known sender, people are trusting



Commwarrior Bluetooth Replication





Commwarrior MMS Message







Image Copyright @ F-Secure Corporation

Image Copyright @ F-Secure Corporation



Viral Behavior In Symbian OS

In addition of being worms, some Symbian malware also use viral spreading methods

Lasco. A infects SIS installation files

 When executed Lasco. A searches for any SIS installation files on the device or card and embeds itself to all files found

Commwarrior.C infects MMC cards

- When a clean MMC card is inserted, Commwarrior.C copies its executable and MDL recognizer to the card
- Thus if the card is inserted to another phone, it will get infected without any question or warning
- The behavior is rather similar to old DOS boot sector viruses



Binary Trojans

Symbian binary trojans are malicious application files that cause some damage to the system

- SymbOS/Mquito sends SMS messages without permission
- SymbOS/Cardblock sets random password to the MMC card so that the card contents are unaccessible
- SymbOS/PBStealer reads user phonebook, calendar, etc and sends the contents to first device it finds over bluetooth



SIS File Trojans

SIS file trojans are based on installing file that breaks something in the System

- Either location where the file is installed causes problems
- Or the file itself is corrupted so that it causes problems

The key point is that SIS file trojans don't need to have any executable code to cause problems

 Some trojans do have executables, but usually they cause some of the side effects of the malware, not the main damage



Skulls Trojans

Skulls trojans are based on installing file into location that causes problems

- In Symbian file in C: overrides with same path on E: or Z:
- For example a nonfunctional
 C:\System\Apps\Menu\Menu.App overrides Z: menu.app in
 Z: and the phone UI doesn't work anymore at next boot
- Skulls variants and other similar trojans, contain a large number of applications that override system applications, trying to render the phone non-functional
- Most Skulls variants also drop Cabir or other worms on the device



Demo Skulls.A

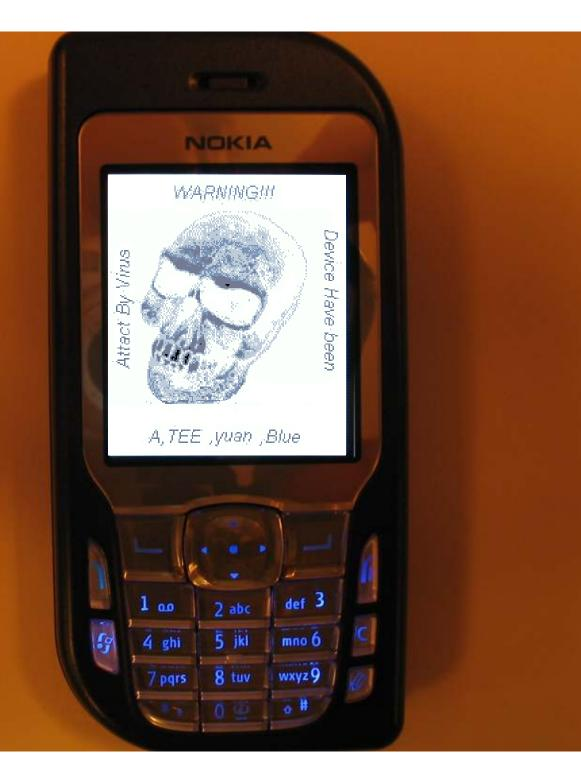








Skulls.D



Locknut/Doomboot trojans

Locknut type trojans are based on installing a corrupted file

 Certain files can be corrupted so that Symbian OS crashes when trying to load them

Locknut attacks application startup

 Breaks application startup routine so that new processes cannot be created.

Fontal and Doomboot break phone startup

Breaks OS startup so that the phone wont start anymore



Investigating Infected Phones

- Building a toolkit for investigating phones
- Gathering information from infected phone
- Disinfecting infected phones
 - Information provided in separate document, included in the Black Hat CD



Tools For Investigating S60 phones

F-Secure Mobile Anti-Virus

http://mobile.f-secure.com

F-Secure disinfection tools

- F-Commwarrior
- F-Cabir
- F-Skulls
- F-Locknut

Clean Symbian phone, preferably identical to the investigated one



Tools For Investigating S60 phones

MMC card reader for PC

Symbian built in process list tool

- Press menu button for 5 seconds
- Shows all GUI processes, Cabir is shown, Commwarrior not

Task spy

• Shows all processes http://www.pushl.com/taskspy/

File manager programs

• Fexplorer http://users.skynet.be/domi/

Free, light and easy to use, but cannot make proper copy of full drive

EFileManager http://www.psiloc.com/

Commercial, heavier, but makes a good copy of full drive



Create Investigation MMC card

Install following software to MMC using clean phone

- Task Spy
- FExplorer
- E-File manager
- Anti-Virus Installation files
- F-Commwarrior
- F-Cabir

Make separate cards for F-Skulls and F-Locknut Remember to rebuild cards for each investigation!



What To Do If You Get Infected Phone?

Calm down!

The phone has probably been infected already for a while

- 10 Minutes more to figure what's going on doesn't make it worse
- If possible, spend that 10 minutes away from crowds

Find out where the infection came from

- Bluetooth? MMS? Or download from web?
- Recover the original SIS file if possible

Check Symbian own process listing

Record names of all unknown processes. free\$8, Caribe, Tee222

Does the phone send bluetooth requests?

- Is the Bluetooth icon active?
- Do people around the phone get file transfer requests



Gather Information From The Infected Phone

Remove original MMC card from the phone

Check does the phone menu work

• If menu works, check does application manager start

Insert investigation MMC card

Use E-File Manager to make full copy of the C: drive to card

Check phone with F-Commwarrior

Commwarrior.C prevents install of Anti-Virus

Install Anti-Virus to the phone

- Remove investigation MMC
- Scan the phone with Anti-Virus and record what files are detected



Disinfect The Phone

Please see detailed document for disinfecting Symbian phones provided in Black Hat CD



Detailed Investigation Of Malware Cases

- Analyzing original SIS file
- Analyzing phone memory card
- Analyzing backup copied from the phone



Tools For Investigating SIS files

UnmakeSIS

- Unpacks a SIS file and has nice GUI browser for analyzing contents
- http://www.atz-soft.com/unmakesis.html
- Site license available from atz@atz-soft.com, say hello from me ©

UnSIS

- Simple, but unpacks all SIS files, needs Symbian SDK
- http://www.symbian.com/developer/downloads/tools.html

Desktop Anti-Virus

F-Secure PC Anti-Virus has detection for all known cases

Strings tool to extract ASCII and Unicode strings

http://www.sysinternals.com/Utilities/Strings.html



Analyzing Original SIS File

Scan the SIS file with PC Anti-Virus

- Most Anti-Virus applications detect known cases by CRC
- If PC Anti-Virus doesn't recognize it, please submit it as sample

Extract strings information with Strings tool Investigate SIS file contents with UnmakeSIS

- UnmakeSIS shows you the SIS file contents, and what is installed where
- Be careful if you unpack the SIS file, some Symbian malware also drop Win32 malware



Demo Investigating A SIS File With UnmakeSIS



Things To Search From A SIS File

What files are installed and where

Are there any attempts to overwrite Anti-Virus?

What files are automatically executed at install

Cabir.AA
 "spooky.app"-"C:\system\apps\spooky\spooky.app",FR,RI

What files have identical paths and filenames to Z:

 If any application replaces a ROM file it's most likely malicious



Investigating Infected MMC And Files Copied From Phone C:

Do MMC card investigation in a safe computer

 Some trojans contain Windows malware, you don't want to run those by accident!

Use Anti-Virus to check for any known cases

Check recognizer autostart directory system\recogs

- The MDL files there usually contain string reference to application that they are starting
 - Cabir.AA \SYSTEM\SCREAMSECUREDATA\SPOOKYSECURITYMANAGER\SPOOKY.APP
- All applications that are started automatically are suspect, until you have verified them to be clean



Investigating Infected MMC And Files Copied From Phone C:

Compare contents against clean phone and clean card

- Get clean sample from identical phone, and compare files
- Any files that are extra in the infected phone are potentially malware

Check what SIS files have been installed from System\install

- The System\install contains record of what files are installed on the phone
- If you already know what files are infected, check from which SIS they came from



Demo Investigating Files From Infected Phone



Analyzing Suspicious Files

IDA is your friend

IDA has full support for Symbian binaries

However most of the malware component files are not executable binary

- Try to identify whether the file is somehow corrupted
- Does the file have identical UID to some critical system binary?
- In many cases just the filename and path causes the problem not the file contents



What To Do With The Files You Found

Depends much on reasons why you started to investigate the phone

But if there is any reason to suspect that you have found new malware, send samples to Anti-Virus company. Preferably to us ©



Outbreak Control

- Controlling local outbreak
- Controlling MMS worm outbreak



Advise For Organizing Cabir Safe Event

If you are organizing large international event, there will be people with infected smart phones

Use honeypots for detecting that there are infected phones

- Simplest way is to have trained people with phone that has Anti-Virus and is visible over bluetooth
- More advanced way is to have dedicated PC honeypot

Have service desk where people with infected phones can get their phones disinfected

Make a deal with local phone operator or repair shop



Tools For Controlling Bluetooth Outbreak

Unfortunately the only outbreak control we know, is to have trained people to help people in getting their phones clean

- Advise people to have bluetooth in non-discoverable mode
- Have information which phones can be affected
- Have installation packages for Anti-Virus available and people to instruct in installing them
- Have disinfection tools available for cases that Anti-Virus cannot deal with automatically



Conclusions

Symbian malware is not nearly as bad threat as Windows malware is

But for the past year, the situation has been getting worse

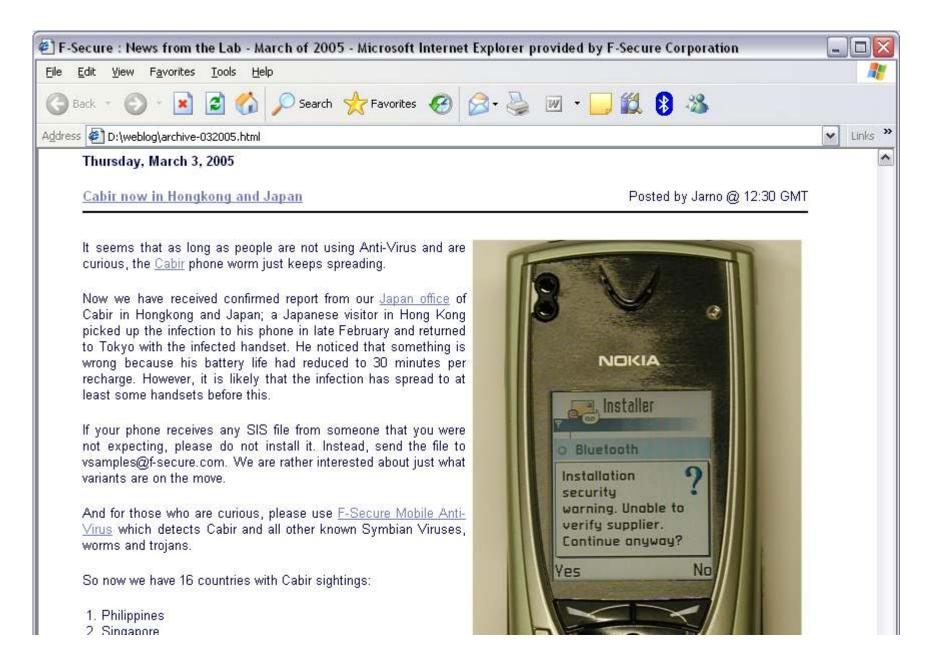
The greatest difficulty in handling Symbian malware is the Symbian devices themselves

- It's totally different world compared to windows
- Users don't have experience, and neither do have admins


The best way to combat these problems is to have trained people and tools ready when problem hits



http://www.f-secure.com/weblog



F-SECURE®



Happy F-Secure customers



